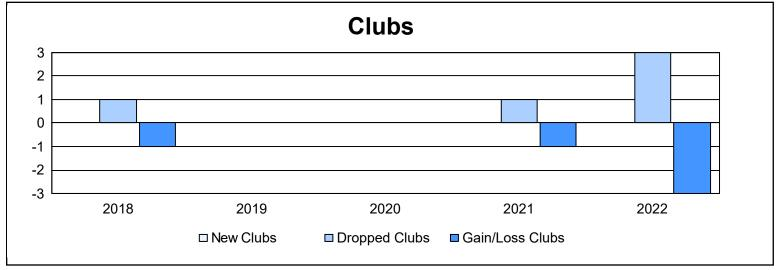
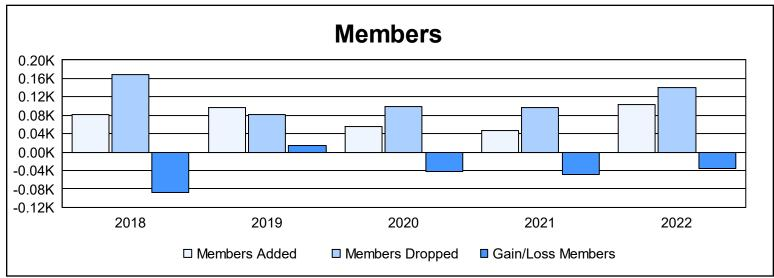
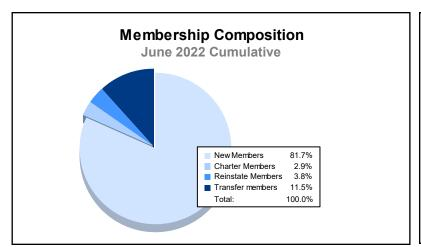
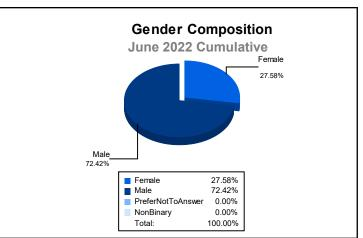
District A 9 As of June 2022 Cumulative

| Year | New Clubs | Dropped Clubs | Gain/ Loss Clubs | New Members | Charter Members | Reinstate Members | Transfer Members | Total Member Added | Total Members Dropped | Gain/ Loss Members |
|-----------|--------------|------------------|------------------------|----------------|--------------------|----------------------|---------------------|--------------------------|-----------------------------|--------------------------|
| 2017-2018 | 0 | 1 | -1 | 69 | 0 | 7 | 5 | 81 | 169 | -88 |
| 2018-2019 | 0 | 0 | 0 | 87 | 0 | 1 | 9 | 97 | 82 | 15 |
| 2019-2020 | 0 | 0 | 0 | 48 | 0 | 6 | 2 | 56 | 99 | -43 |
| 2020-2021 | 0 | 1 | -1 | 35 | 2 | 10 | 0 | 47 | 96 | -49 |
| 2021-2022 | 0 | 3 | -3 | 85 | 3 | 4 | 12 | 104 | 140 | -36 |
| Average | 0 | 1 | -1 | 65 | 1 | 6 | 6 | 77 | 117 | -40 |









MBR0065 Page 2 of 2 9/12/2022 2:34:18PM